

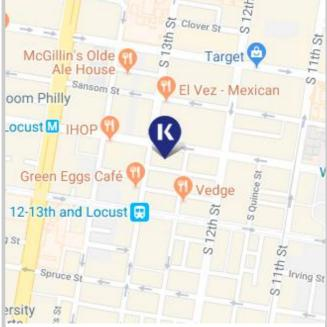
WHY CHOOSE TO STUDY IN OUR PHILADELPHIA SCHOOL?

5 reasons to study here

- Experience life in America's first World Heritage City
- Explore the outdoors in the largest landscaped city park in the US, Fairmount Park
- Located in the heart of Philadelphia's shopping and theater districts
- Easy access to many historical sites, museums, and professional sports stadiums
- Enjoy weekend trips to New York or Washington, DC while enjoying the low cost of living in Philadelphia

Location and contact information

ADDRESS:	1222 Walnut St 2nd Floor Philadelphia, P/ 19107
PHONE:	+1 (215)-600-0077
FAX:	+1 (215)-600-0122
EMERGENCY CONTACT:	+1 (916)-962-6217
AT THIS ADDRESS SINCE:	2014
PROVIDING ENGLISH COURSES SINCE:	2007



School information

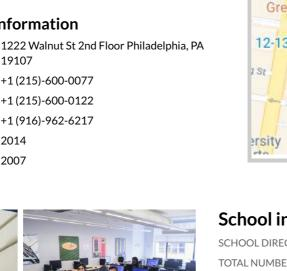
SCHOOL DIRECTOR:	Caitlin Knight
TOTAL NUMBER OF TEACHERS:	11–15 (Full time teachers: 0–5)
LANGUAGES SPOKEN BY STAFF:	French, Italian, Spanish, Turkish
TEACHER QUALIFICATIONS:	All teachers have a level of education normally represented by a degree and they also have a CELTA or equivalent qualification. Some also hold the higher level DELTA qualification, PGCE, or MA in applied linguistics

Accreditations and memberships



Is this school an exam center?

No, it is not an exam center.













ABOUT THE SCHOOL

NUMBER OF BUILDINGS:
NUMBER OF FLOORS:
TOTAL NUMBER OF CLASSROOMS:
SCHOOL FACILITIES:

WHEELCHAIR / DISABLED ACCESS: EXTRA COST OF FACILITIES: OTHER SERVICES PROVIDED: EXTRA COST OF OTHER SERVICES: NUMBER OF COMPUTERS AVAILABLE: LEVELS OF ENGLISH OFFERED: FIRST DAY AT SCHOOL:

1	
2	
10	
Elevator, air conditioning, heating, Wi-Fi, computer lab/ multimedia center, library, self study center, vending machine, prayer room, student lounge/ common room	
Yes	
No	
Accommodation, Airport transfer, UPS (University Placement Service), Medical Insurance	
See our price list	
20	
All levels	
Orientation starts every Monday at 9:00 am. This includes registration, staff and student introductions, a placement test, and the distribution of class timetables. Classes start on Tuesdays. On their first day, students are expected to bring their passport, health form, I-94 and I-20 (where applicable), proof of	

medical insurance, and address in the USA. Orientation for iGrad courses starts at 15:00.



SAMPLE CLASS TIMETABLE

Morning		Afternoor	Afternoon	
CLASS:	09:00 - 10:30	CLASS:	N/A	
BREAK:	10:30 - 10:45	BREAK:	N/A	
CLASS:	10:45 - 12:15	CLASS:	N/A	

SAMPLE SPECIFIC SKILLS CLASS TIMETABLE

Morning class	Afternoon class	
(Monday to Thursday)	(Monday to Thursday)	
13:00 - 14:30	13:00 - 14:30	

SCHOOL MATERIALS

MATERIALS PROVIDED FOR STUDENTS:


K+ Course Books, K+ Learning Clubs, K+ Online, K+ Online Extra, interactive whiteboards

IS THERE A BOOK DEPOSIT?

No

IS THERE A MATERIALS FEE?

No



Courses and students

COURSES PROVIDED AT THIS SCHOOL:

General English, Semi-Intensive English, Intensive English, Academic Year, Academic Semester, TOEFL IBT & Academic English Exam Preparation, IELTS Exam Preparation, GMAT / GRE Exam Preparation

SPECIAL / EXTRA COURSES PROVIDED:	N/A
AVERAGE NUMBER OF STUDENTS PER CLASS:	11-15
MINIMUM AGE OF STUDENTS:	16
AVERAGE AGE OF STUDENTS:	26-30
STUDENTS PER AGE GROUP:	18-21: 21% / 22-25: 26% / 26-30: 25% / Over 30: 22%
TOP 10 STUDENT NATIONALITIES:	Saudi Arabia, Brazil, South Korea, Turkey, China, Venezuela, Italy, Colombia, Japan, Spain

School location and transport

	By foot	By bike	By bus	By subway/train
Time to the nearest café / restaurant:	1 minute	N/A	N/A	N/A
Time to the nearest supermarket:	15 minutes	5 minutes	8 minutes	10 minutes
Time to the nearest post office:	5 minutes	1 minute	N/A	N/A
Time to the nearest ATM / bank:	On-site	On-site	On-site	On-site
Time to the nearest sports center:	1 minute	N/A	N/A	N/A
Time to the nearest hospital:	3 minutes	N/A	N/A	N/A
Time to the city center:	on-site	N/A	N/A	N/A



AIRPORT TRANSPORT

CLOSEST AIRPORT:

Philadelphia International Airport

	Line or Number	Cost	Duration
Airport to city center by bus:	37	\$2	40 minutes
Airport to city center by train:	Airport Line	\$5	25 minutes
International train station to city center:	Market Frankford Line	\$2	10 minutes

ABOUT PHILADELPHIA

NAME OF LOCATION:	Philadelphia
FAMOUS LANDMARKS:	City Hall, Love Park, The Liberty Bell, Independence Hall, the Constitution Center, The Art Museum, The Rocky steps, Penn's Landing, Spruce Street Harbor Park
CUISINES WITHIN A 20-MINUTE WALK:	American, British, Chinese, European, French, Greek, Indian, Italian, Japanese, Mexican, Middle Eastern, Seafood, Spanish, Thai, Turkish, Vegetarian
TRANSPORT WITHIN A 10-MINUTE WALK:	Train, tube, metro, trolley, bus
TOP 5 REASONS TO CHOOSE THIS CITY:	5th largest city in the USA, easy access to NYC and DC, low cost of living, many prestigious universities, rich historical significance
WHAT MAKES THIS CITY UNIQUE?	Friendly locals and staff
ALTERNATIVE THINGS TO DO:	Visit one of many museums, explore the historical district, discover mural arts
CITY PERSONALITY:	Academic, active, active nightlife, alternative, architecture, artistic, big city, bike-friendly, bookstores, cosmopolitan, creative, cultural, diverse, food trucks, friendly, hiking, historical, museums, music, university town

Examples of nearby cities to visit

NEW YORK CITY	Travel time: 2 hours, price of return ticket: \$10
WASHINGTON, DC	Travel time: 2.5 hours, price of return ticket: \$10

Regular social activities

ROLLER SKATING	\$15
BOWLING	\$10
KARAOKE	\$10
PROFESSIONAL SPORTS GAMES	\$25
OUTLET SHOPPING TRIP	\$5
NYC WEEKEND TRIP	\$80
HIKING	Free

Typical 2-week social schedule

Days	First week	Second week	
MON	Welcome new students	Phillies baseball game	
TUE	Bike ride along the river	Karaoke night	
WED	Movie night	Picnic	
THU	Visit local landmarks	Liberty Observation Deck	
FRI	Listen to music in Old City	Community gathering at Kaplan	
SAT	Washington, DC trip	Hiking in Fairmount Park	

Number of Social activities per week: 5-6



LIVING COST (SAMPLE PRICES FOR ITEMS IN THIS CITY)

- Bottle of water: \$1-2
- Meal out for two: \$20
- Local bus ticket: \$2
- Cinema ticket: \$10

- Coffee: \$2
- Takeaway pizza: \$10
- Local train ticket: \$4
- Can of coke: \$1
- Sandwich: \$5
- Bike rental: \$4/hour

ACCOMMODATION IN PHILADELPHIA STUDENT APARTMENTS - YONO



ADDRESS:	1320 W Somerville Ave, Philadelphia, PA 19141				
WEBSITE:	http://yonoapartments.com/				
ACCOMMODATION TYPE:	Individual studio apartments, single room(s), en-suite bathroom(s), 1 bathroom, shower, bath, private kitchen for the apartment, lounge/ common area for the apartment, communal lounge/ common area, study area for the apartment, dining area for the apartment, lockable storage, TV in the common area				
SERVICES AVAILABLE:	Laundry (extra charge), Wi-Fi, linen and towels, Cleaning service (extra charge)				
	Laundry: \$2 per load; cleaning service: \$25 per entire room cleaning				
BEDROOM:	Wardrobe/ closet, desk, lamp, chair				
KITCHEN:	Pots & pans, cooking utensils, cutlery & crockery, oven, stovetop, fridge, freezer				
FACILITIES:	Gym (free), sports center (free), vending/ snack machine, outdoor space, picnic area, laundry facilites, coin- operated laundry facilities, bike room, game room				
EXTRA COST OF FACILITIES:	No extra cost				
FAMOUS LANDMARKS NEARBY:	Philadelphia's Center City, The Philadelphia Museum of Art, Historic Old City Philadelphia, The Wissahickon Hiking Trail				
VISITORS OR GUESTS ALLOWED?	Yes				
NOISE RESTRICTIONS?	Yes				
SMOKING ALLOWED IN THE RESIDENCE?	No				
24-HOUR SECURITY?	Yes				
ROOMS CLEANED EVERY:	Cleaned on arrival, students are responsible for cleaning their own rooms; the common area is cleaned daily				
LINEN CHANGED EVERY:	Linen cleaned on arrival, students responsible for cleaning their own linen				
AVAILABILITY:	Year round				
MINIMUM NUMBER OF WEEKS?	One week				
CHECK-IN AND CHECK-OUT TIMES	Check-in: Saturday 14:00 / Check-out: Saturday 11:00				
ROOM DEPOSIT?	No				

Time to the school (Philadelphia):N/A40 minutes40 minutes25 minutesTime to the nearest café / restaurant:5 minutes3 minutesN/AN/ATime to the nearest supermarket:15 minutes5 minutes10 minutesN/ATime to the nearest post office:20 minutes5 minutes10 minutesN/ATime to the nearest ATM / bank:5 minutes3 minutesN/AN/ATime to the nearest sports center:20 minutes7 minutes10 minutesN/ATime to the nearest hospital:5 minutes3 minutesN/AN/ATime to the city center:N/A30 minutes20 minutes20 minutesTime to the main airport:N/A1 hour 30 minutes30 minutes30 minutes		By foot	By bike	By bus	By subway/train
Time to the nearest supermarket:15 minutes5 minutes10 minutesN/ATime to the nearest post office:20 minutes5 minutes10 minutesN/ATime to the nearest ATM / bank:5 minutes3 minutesN/AN/ATime to the nearest sports center:20 minutes7 minutes10 minutesN/ATime to the nearest hospital:5 minutes3 minutesN/AN/ATime to the city center:N/A30 minutes20 minutes20 minutes	Time to the school (Philadelphia):	N/A	40 minutes	40 minutes	25 minutes
Time to the nearest post office:20 minutes5 minutes10 minutesN/ATime to the nearest ATM / bank:5 minutes3 minutesN/AN/ATime to the nearest sports center:20 minutes7 minutes10 minutesN/ATime to the nearest hospital:5 minutes3 minutesN/AN/ATime to the city center:N/A30 minutes20 minutes20 minutes	Time to the nearest café / restaurant:	5 minutes	3 minutes	N/A	N/A
Time to the nearest ATM / bank:5 minutes3 minutesN/AN/ATime to the nearest sports center:20 minutes7 minutes10 minutesN/ATime to the nearest hospital:5 minutes3 minutesN/AN/ATime to the city center:N/A30 minutes20 minutes	Time to the nearest supermarket:	15 minutes	5 minutes	10 minutes	N/A
Time to the nearest sports center:20 minutes7 minutes10 minutesN/ATime to the nearest hospital:5 minutes3 minutesN/AN/ATime to the city center:N/A30 minutes30 minutes20 minutes	Time to the nearest post office:	20 minutes	5 minutes	10 minutes	N/A
Time to the nearest hospital:5 minutes3 minutesN/AN/ATime to the city center:N/A30 minutes30 minutes20 minutes	Time to the nearest ATM / bank:	5 minutes	3 minutes	N/A	N/A
Time to the city center:N/A30 minutes30 minutes20 minutes	Time to the nearest sports center:	20 minutes	7 minutes	10 minutes	N/A
	Time to the nearest hospital:	5 minutes	3 minutes	N/A	N/A
Time to the main airport: N/A 1 hour 30 minutes 1 hour 30 minutes	Time to the city center:	N/A	30 minutes	30 minutes	20 minutes
	Time to the main airport:	N/A	1 hour 30 minutes	1 hour	30 minutes

ACCOMMODATION IN PHILADELPHIA

HOST FAMILY INFORMATION



THINGS STUDENTS NEED TO BRING:

SERVICES INCLUDED: EXTRA COST OF SERVICES: MEALS PROVIDED: Toiletries, personal items to make their room feel like home, prescription medication, a small gift for your host family (not required)

Bed linen, towels, laundry once a week (free of charge)

No Yes	
BREAKFAST:	Breakfast is usually a light meal consisting of cereal, fruit, toast, juice, or coffee. Hosts will usually ask you to prepare your own breakfast.
• LUNCH:	You will be responsible for buying your own lunch at school, from a local restaurant, or the local shops.
• DINNER:	You will usually eat dinner with your host, or occasionally you may prepare your own meal with food supplied by your host.

WILL THE HOMESTAY ARRANGE TO PICK UP THE STUDENT FROM THE AIRPORT? TRANSPORT TO SCHOOL:

WHERE ARE THE HOST FAMILIES LOCATED?

ADDITIONAL INFORMATION:

No

Your host will help you plan your way to and from school on your first day and explain how to use public transport.

Our host families are generally in suburban areas near public transportation, such as Ardmore, Lansdowne, Upper Darby, South, North, or West Philadelphia; hosts are rarely in the city center

Homestays are 45–60 minutes of commute time to the school.